

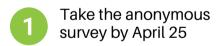
## Community Health Assessment

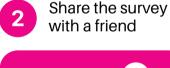
**TELL US WHAT YOU NEED** 

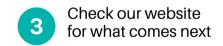


## Why Participate?

Help us better understand the most important health issues facing you and our community. Your responses will help shape our Community Health Improvement Plan and direction of public health in Montgomery County for years to come.















You can also type this address in your web browser <u>www.surveymonkey.com/r/CHA2024</u>

## **Contact Us**



publichealth@montgomerycountypa.gov



www.montgomerycountypa.gov/CHA